

# High Efficiency Blue LED, $\varnothing$ 5 mm Untinted Non - Diffused Package

#### **Description**


This device has been designed in GaN on SiC technology to meet the increasing demand for high efficiency blue LEDs.

It is housed in a 5 mm waterclear plastic package.

All packing units are categorized in luminous intensity groups. That allows users to assemble LEDs with uniform appearance.

#### **Features**

- GaN on SiC technology
- Standard Ø 5 mm T-1 <sup>3</sup>/<sub>4</sub> package
- Small mechanical tolerances
- · Small viewing angle
- · Very high intensity
- · Luminous intensity categorized
- ESD class 1
- · Lead-free device



#### **Applications**

Status lights
OFF / ON indicator
Background illumination
Readout lights
Maintenance lights
Legend light

#### **Parts Table**

Part	Color, Luminous Intensity	Angle of Half Intensity (±φ)	Technology
TLHB5100	Blue I <sub>V</sub> > 66 mcd	9 °	GaN on SiC
TLHB5102	Blue I <sub>V</sub> = (130 to 360) mcd	9 °	GaN on SiC

#### **Absolute Maximum Ratings**

 $T_{amb} = 25$  °C, unless otherwise specified **TLHB510.** 

Parameter	Test condition	Symbol	Value	Unit
Reverse voltage		V <sub>R</sub>	5	V
DC Forward current	T <sub>amb</sub> ≤ 65 °C	I <sub>F</sub>	20	mA
Surge forward current	t <sub>p</sub> ≤ 10 μs	I <sub>FSM</sub>	0.1	А
Power dissipation	T <sub>amb</sub> ≤ 65 °C	P <sub>V</sub>	100	mW
Junction temperature		T <sub>j</sub>	100	°C
Operating temperature range		T <sub>amb</sub>	- 40 to + 100	°C
Storage temperature range		T <sub>stg</sub>	- 40 to + 100	°C
Soldering temperature	$t \le 5$ s, 2 mm from body	T <sub>sd</sub>	260	°C
Thermal resistance junction/ ambient		R <sub>thJA</sub>	350	K/W

Document Number 83018 www.vishay.com



#### **Optical and Electrical Characteristics**

T<sub>amb</sub> = 25 °C, unless otherwise specified

#### Blue

#### TLHB5100, TLHB5102

Parameter	Test condition	Part	Symbol	Min	Тур.	Max	Unit
Luminous intensity 1)	I <sub>F</sub> = 20 mA	TLHB5100	Ι <sub>V</sub>	66	210		mcd
		TLHB5102	I <sub>V</sub>	130		360	mcd
Dominant wavelength	I <sub>F</sub> = 10 mA		$\lambda_{d}$		466		nm
Peak wavelength	I <sub>F</sub> = 10 mA		$\lambda_{p}$		428		nm
Angle of half intensity	I <sub>F</sub> = 10 mA		φ		± 9		deg
Forward voltage	I <sub>F</sub> = 20 mA		V <sub>F</sub>		3.9	4.5	V
Reverse voltage	I <sub>R</sub> = 10 μA		$V_R$	5			V

 $<sup>^{1)}</sup>$  in one Packing Unit  $I_{Vmin}/I_{Vmax} \leq 0.5$ 

# **Typical Characteristics** ( $T_{amb} = 25 \, ^{\circ}\text{C}$ unless otherwise specified)

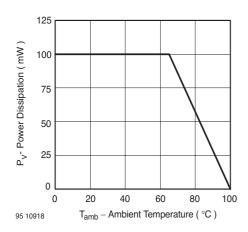


Figure 1. Power Dissipation vs. Ambient Temperature

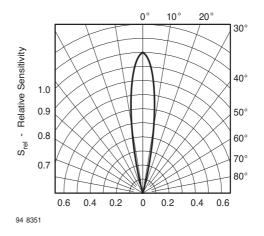


Figure 3. Relative Radiant Sensitivity vs. Angular Displacement

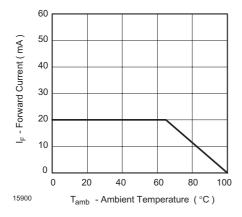


Figure 2. Forward Current vs. Ambient Temperature

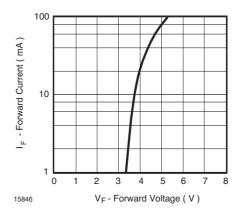


Figure 4. Forward Current vs. Forward Voltage





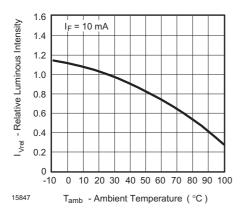


Figure 5. Rel. Luminous Flux vs. Ambient Temperature

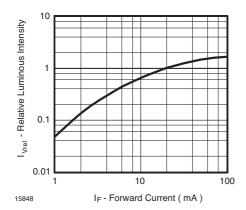


Figure 6. Relative Luminous Flux vs. Forward Current

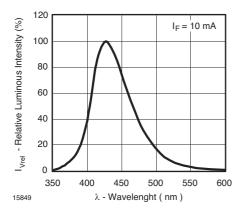
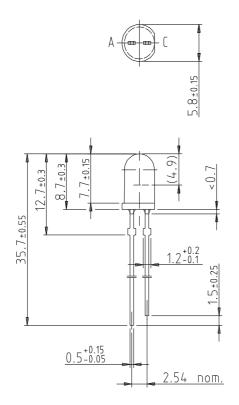
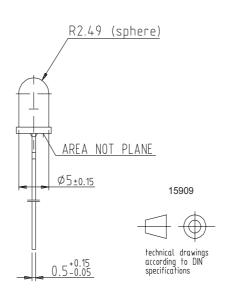


Figure 7. Relative Intensity vs. Wavelength

# VISHAY

## **Package Dimensions in mm**







#### **Ozone Depleting Substances Policy Statement**

It is the policy of Vishay Semiconductor GmbH to

- 1. Meet all present and future national and international statutory requirements.
- 2. Regularly and continuously improve the performance of our products, processes, distribution and operating systems with respect to their impact on the health and safety of our employees and the public, as well as their impact on the environment.

It is particular concern to control or eliminate releases of those substances into the atmosphere which are known as ozone depleting substances (ODSs).

The Montreal Protocol (1987) and its London Amendments (1990) intend to severely restrict the use of ODSs and forbid their use within the next ten years. Various national and international initiatives are pressing for an earlier ban on these substances.

Vishay Semiconductor GmbH has been able to use its policy of continuous improvements to eliminate the use of ODSs listed in the following documents.

- 1. Annex A, B and list of transitional substances of the Montreal Protocol and the London Amendments respectively
- 2. Class I and II ozone depleting substances in the Clean Air Act Amendments of 1990 by the Environmental Protection Agency (EPA) in the USA
- 3. Council Decision 88/540/EEC and 91/690/EEC Annex A, B and C (transitional substances) respectively.

Vishay Semiconductor GmbH can certify that our semiconductors are not manufactured with ozone depleting substances and do not contain such substances.

#### We reserve the right to make changes to improve technical design and may do so without further notice.

Parameters can vary in different applications. All operating parameters must be validated for each customer application by the customer. Should the buyer use Vishay Semiconductors products for any unintended or unauthorized application, the buyer shall indemnify Vishay Semiconductors against all claims, costs, damages, and expenses, arising out of, directly or indirectly, any claim of personal damage, injury or death associated with such unintended or unauthorized use.

Vishay Semiconductor GmbH, P.O.B. 3535, D-74025 Heilbronn, Germany Telephone: 49 (0)7131 67 2831, Fax number: 49 (0)7131 67 2423

www.vishay.com

Rev. 1.5, 30-Aug-04